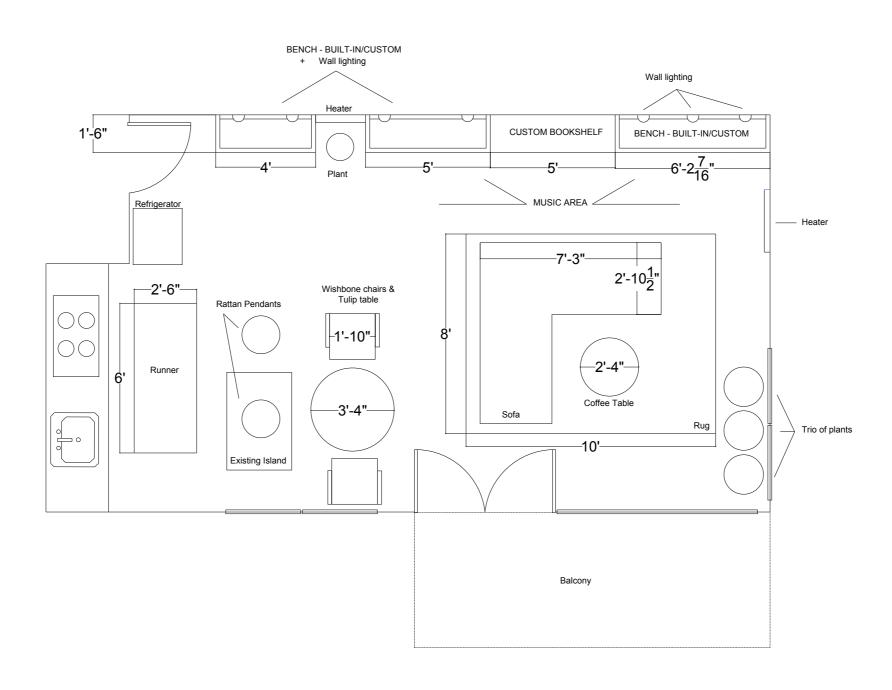
Floor Plan - Recommendation

Note: Existing floor lamp not included + Window/Door/Heater placement is approximate



Built-in seating and storage

Raw wood - recommend pine, natural finish

Hinge top for easy access

Decorative pillows for color and texture

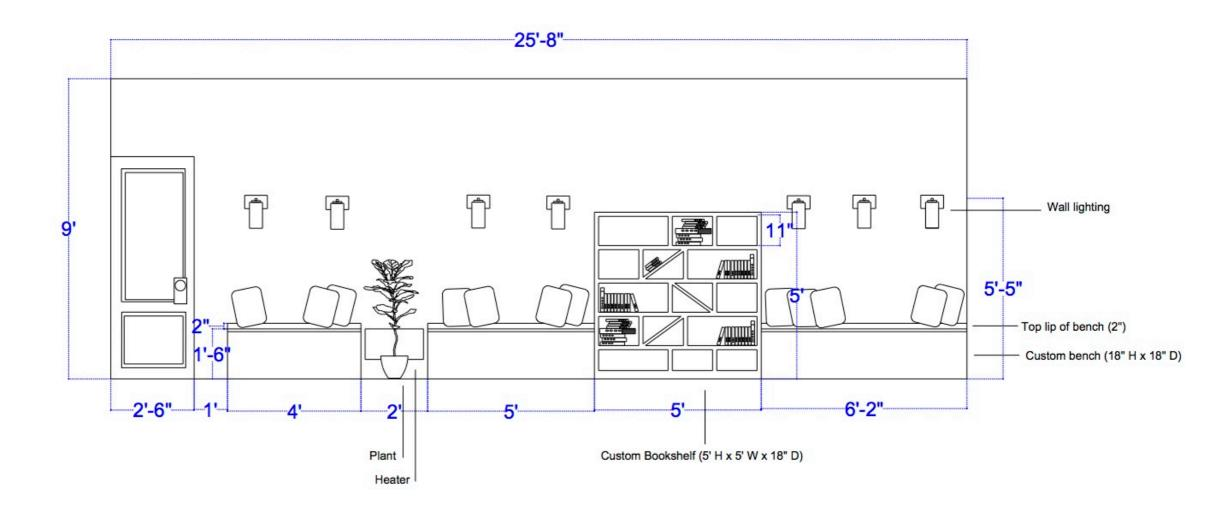




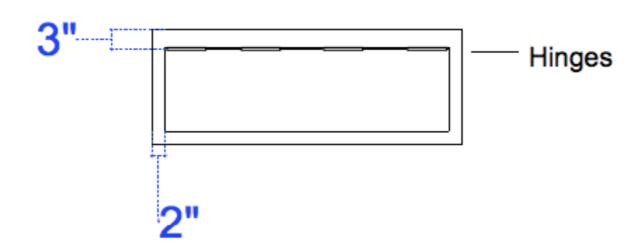


Built-in Wall Elevation

Note: Below drawings are for design purposes only. Final measurements, feasibility, and fabrication to be determined by contractor/builder.



Bench - Top View



Bookshelves

Unexpected shapes

Utilitarian lighting along the wall to replace sconces







Dining

Round Dining Table - Tulip style, marble top
Wishbone chairs

Rattan pendants over kitchen island









Living

Leather sectional Soft, neutral area rugs to zone the space Natural wood coffee table Linen Roman shades



Serena & Lilly









Pottery Barn

HAY